

Wi-Fi and Smartphone App for Ease & Convenience

Excellent Warranty



# Most of us spend the majority of our time at home

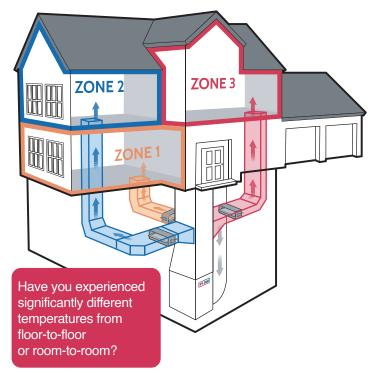
# Shouldn't we make it the most comfortable it can be?

Upgraded amenities like appliances, countertops and flooring look great but your mechanical system is most critically important as it will provide your daily home comfort 24/7/365, and will also determine your monthly energy costs for years come!

iFLOW creates solutions that deliver better home comfort, more energy savings, and great value, with excellent reliability backed up by the best warranty.



# Ultimate Comfort with Zoning



An iFLOW Hydronic Furnace runs at 100 different speeds: From 1% to 100%, the iFLOW adjusts in 1% increments to deliver only the right amount of conditioned air flow you need, resulting in much less on/off/on/off cycling for longer run times, smoother temperature delivery, much better comfort and significantly improved efficiency.

For more information on modulation and zoning, scan this QR Code. https://www.iflowhvac.com/ultimate-comfort/



#### Too hot upstairs? Too cold in the basement?

iFLOW solves this issue by incorporating zoning control into many of its models. Zoning divides your home into similar comfort sections. A home can be divided floor-by -floor, by direction (north/south/east/west facing) or by function (bedrooms, kitchen/living room/great room, etc.). Each zone is then thermally controlled independently using the iFLOW damper system, to maintain ultimate comfort wherever you need it in your home.

## **Ultimate Efficiency**

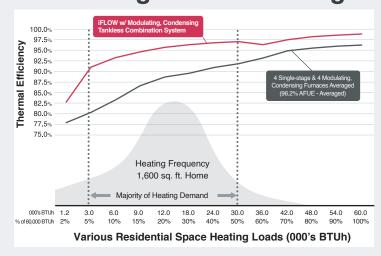
### **Highest efficiencies = lowest energy bills!**

And a much greener planet. iFLOW combination systems can outperform even the highest AFUE rated, Energy-Star labelled furnaces by a average of 9% because of their exceptional hardware and software engineering. iFLOW is unrivaled in terms of efficiency optimization, most often delivering 95%~98% with mod/con tankless, combi-boilers or boilers, and even greater when paired with heat pumps. On average, an iFLOW combi-system delivers payback in 3.5 years.

For more information on efficiency, scan this QR Code. https://www.iflowhvac.com/ultimate-efficiency/



# iFLOW Combi-System vs. Condensing Furnaces Averaged



# An iFLOW combi-system may be the ultimate in comfort, but it also needs to make financial sense.






Save Energy

Save Money

Consider this: the monthly cost of upgrading to an iFLOW combi-system can be completely surpassed by the monthly energy savings, keeping money in your pocket from day 1.

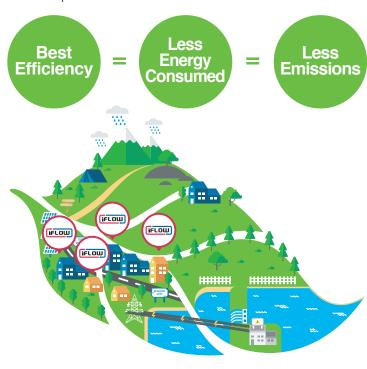


For more information on the cost advantage of an iFLOW Combi-System, scan this QR Code or visit: https://www.iflowhvac.com/the-value-proposition/



# iFLOW Reduces Environmental Footprint

iFLOW Hydronic Furnaces offer contractors, builders, engineers and HVAC designers, the flexibility to create systems with exceptional efficiencies.




Greenhouse gas (GHG) emission reduction is a function of the premium efficiency of the iFLOW Combi-System you create. Reductions can range from -10% to -50%, but are typically between -20% to -30%.









iFLOW Hydronic Furnaces come in models with Wi-Fi enabling full home comfort monitoring and control, all remotely from your smartphone. Easily connect to your home network and in iFLOW's Smart mode, control your home heating and cooling temperature settings, timer scheduling, daytime and nighttime setbacks, zoning control and zone setbacks.

















# **Best Warranty in North America**

iFLOW produces not only the most technologically advanced Hydronic Furnaces in the North America, but also the most reliable and dependable, backed by the best hydronic furnace warranty in the business. Count on iFLOW to deliver worry-free performance, comfort and savings for years to come with its Limited Lifetime Warranty!

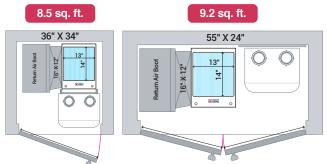
For more information on warranty, scan this QR Code. https://www.iflowhvac.com/warranty/





# Installs complete in as small as a 3'x 3' closet

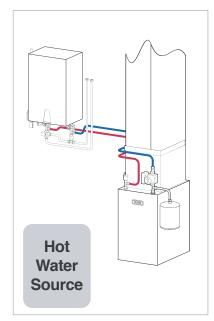
- Frees up valuable square footage
- For condos, townhouses & single family homes
- Full modulation enables custom load matching to manage whole home loads and partial loads efficiently and comfortably
- Eliminates oversizing/undersizing with auto 'right sizing' every installation

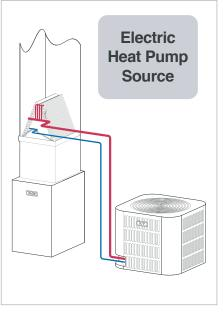


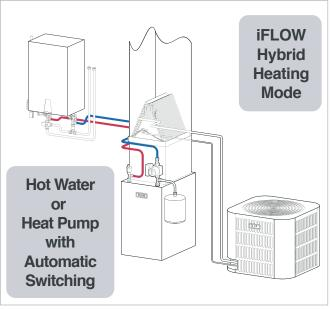


## **Installation Flexibility**

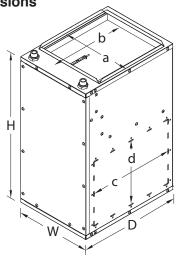
- Install with any energy & heat source (gas or electric; tank, tankless, combi-boiler, boiler or heat pump)
- Multi-positional (upflow, downflow, horizontal, hanging)
- Heat source and iFLOW can be installed in separate locations
- Left side, right side or bottom return
- Operates at low, medium or high external static pressure up to 1.5" W.C.
- Complete plumbing connection kit & full range of zone dampers for quicker, easier & consistent installations







#### **Dimensions**



Model	iFLH-14 Series		iFLH-16 Series		iFLH-18 Series		
Width	14 "	355.6 mm	16 "	406.4 mm	18 "	457.2 mm	
Depth	18 3/4"	476.3 mm	20 3/4"	527.1 mm	25 3/4"	654.1 mm	
Height	271/8"	689.0 mm	271/8"	689.0 mm	291/8"	739.8 mm	
а	13 "	330.2 mm	14 "	355.6 mm	16 "	406.4 mm	
b	14 "	355.6 mm	16 "	406.4 mm	20 "	508.0 mm	
С	16 "	406.4 mm	18 "	457.2 mm	23 "	584.2 mm	
d	12 "	304.8 mm	13 "	330.2 mm	14 "	355.6 mm	
Weight	63 lbs	28.6 kg	71 lbs	32 kg	93 lbs	42 kg	
Material	Cold Roll Steel Sheet Metal / Powder Coated						

#### **Specifications**

Descrip	tion	iFLH-14 Series	iFLH-16 Series	iFLH-18 Series	
120 °F		27,834 BTUH	34,211 BTUH	42,376 BTUH	
	130 °F	33.478 BTUH	41.357 BTUH	50.966 BTUH	
Heating Capacity @ Entering Water Temperature	140 °F	37,729 BTUH 48,379 BTUI		59,632 BTUH	
	150 °F	44,998 BTUH	55,485 BTUH	68,334 BTUH	
	160 °F	50,869 BTUH	62,632 BTUH	77,065 BTUH	
	170 °F	56,941 BTUH	69,769 BTUH	85,648 BTUH	
	180 °F	62,786 BTUH	76,982 BTUH	94,633 BTUH	
Flow Rate	LPM/GPM	11.4/3	11 / 2.9	10.6 / 2.8	
Return Air Temp.	°C/°F	22 / 72	22 / 72	22 / 72	
E. S. P.	inWC	0.6 / 1.2	0.6 / 1.5	0.6	
Airflow	SCFM	941 / 824	1,222 / 1,009	1,423	
Cooling Capacity	Ton	1 - 2	1.5 - 3	2-4	
Voltage	ACV/Hz/Ph	AC 120V 60Hz 1Ph	AC 120V 60Hz 1Ph	AC 120V 60Hz 1Ph	
	HP	1	/2	3/4	
Motor	Туре	Variable Speed, Constant Airflow ECM (Genteq EON)			
	W	431/393	519/516	592	
	Supply	Outside Diameter : 3/4 " Male NPT / Inner Diameter : 1/2 "Swe			
Piping Connection	Return	Outside Diameter : 3/4 " Male NPT / Inner Diameter : 1/2 " Sweat			
Hydronic Hea	ating Coil	Aluminu	m Ultra-Efficient Fins, C	Copper Tubing	

#### **Products**

BASE MODELS					
iFLH-140000(B)					
iFLH-160000(B)					
iFLH-180000(B)					
Wi-Fi MODELS					
iFLH-14000W					
iFLH-16000W					
iFLH-18000W					
ZONING & Wi-Fi MODELS					
iFLH-16000D (Two Zones)					



Intertek





Scan QR code to visit our homeowners and builders websites

Sales & Customer Service

1-800-985-9227 Ext. 102

www.iflowhvac.com

#### **Accessories**



#### **EZEE Plumbing Kit**

Hot side isolation valve set (union, isolation valve, drain valve, pressure relief valve), Cold side isolation valve set (union, isolation valve, drain valve, air purge valve), Thermostatic mixing valve, Grundfos UPS15-58RU circulator w/union connections & check valve, Return connection w/mini-expansion tank, Supply connection w/ air vent, Corrugated stainless steel piping







AC 24V 5W 3 Wire ( Open / Com / Close ) 22 ~ 18 AWG Includes Zone Temperature Sensor

Round

**Dampers** 

Ø:6",7",8",10",12"











## **EZEE TWH Service Valve Kit**

Fits any tankless water heater with 3/4" Male NPT connection fittings

**iFLOW** Universal Stand Height: 75" Width: 15~19"